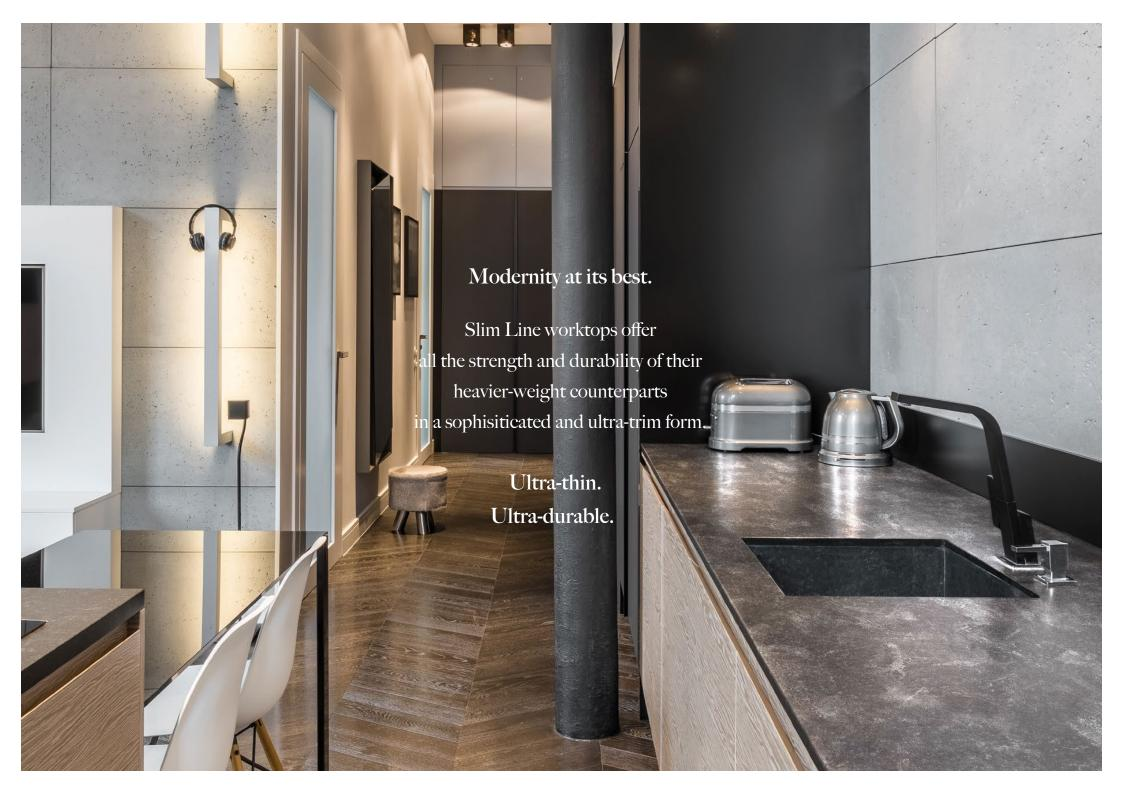
SlimLine



Slim Line Plus

Technical and product information

Length x Width Thickness	4100 x 650mm	4100 x 1300mm
12 mm	•	
Texture	SU	
MOQ	•	

Decors	Kronodesign®		
Collections*	SlimLine Plus		
Application	Kitchen worktops, interior worktops		
Recommendation	Private homes, restaurants		
Fire classification	CGS		

^{*} All decors available only in assigned surface textures specified in Kronodesign® Collection.



WATER RESISTANT



EASY TO CLEAN



IMPACT RESISTANT



HYGIENIC



HEAT RESISTANT



STAIN RESISTANT





Slimline worktops offer all the strength and durability of their heavier-weight countertops in sophisticated and ultra-slim format.

They deliver aspirational keynote look that is so popular in urban interiors, with the added attraction of our new decors – from the dramatic black uni-designs with a slate texture or a soft, anti-fingerprint finish to the stunning marble and woodgrain designs that can give luminosity and elegance to any setting.

Their slim aesthetics and beautiful appearance are complemented by a stylish solid core in a monochrome color.

Matching products:

Splashbacks, accessories





Slim Line Plus

Product overview

Kronodesign®

Textures








	5 F W	V01/11/19	P CONVEYOR	com in	en anno
					10.35
					2000
					100
					1111
					811
					444
					188
PH Palazzo Touch	NEW				





Decor no	Texture	Decor name	Core
K108	SU	Peltro	Black
0190	AF/SM	Black	Black
0190	SL	Black	Black
K205	SL	Black Concrete	Black
0190	GM	Black Omega	Black
K292	PW	Tabacco Hardy Oak	Brown
K295	PW	Honey Longbarr Oak	Brown
K028	SU	Portland	Grey
K367	PH	Cream Navona	Grey
K368	PH	Grey Atlantic Marble	Grey
K302	PH	Urban Stonecrete	Grey
K372	GM	Grey Andromeda	Grey
8685	SU	Snow White	White
K023	SU	Venato	White
7100	GM	White Omega	White
K217	GM	White Andromeda	White

AF Authentic Fine NEW

Deep matte fingerproof texture with smooth surface.

SU Super Mat

Structure combining the matte effect with smooth, high-quality optics for a great look.

SL Slate

The deep slate structure that reflects the characteristic appearance of faded stone.

PH Palazzo Touch NEW

Based on vintage marble and soapstone textures. This beautiful dual gloss surface accentuates the cracks and indentations with a burnished, waxy feel.


PW Pure Wood

Inspired by the elegant finish of the varnished veneer structure, it gives a silky matte finish, revealing the delicate gloss of the wood pores.

GM Glitter Matt NEW

Smooth texture with petite glitter specs showing slight, cooltone reflections.















Kronodesign®

Product overview




Grey Core












Product overview

White Core











Thank you, we appreciate your attention.

